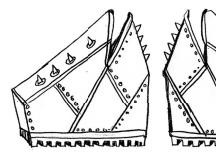


DRAW YOUR OWN GADGET SHOES


Shoe Wars is filled with fun, wild gadget shoe inventions. Invent your own!













### SHOE SEARCH

Can you find all the different types of shoes below in the wordsearch?


L	P	M	Z	Н	A	F	L	I	P	F	L	О	Р	S
J	P	P	Р	N	Z	V	N	K	Е	X	W	Н	R	Z
X	Е	О	U	Q	Ι	Z	R	О	K	Z	M	S	L	Α
F	N	P	K	Р	Ι	X	Е	С	G	Н	G	Q	A	X
L	U	Q	G	Е	V	U	Р	В	Ι	О	D	V	В	X
A	Т	X	K	Е	X	J	Е	R	L	S	D	D	S	W
Т	W	X	С	Р	K	D	Е	С	N	A	D	L	Ι	Т
S	A	Н	S	Т	J	A	R	В	U	Е	Ι	J	О	X
N	M	W	В	О	Q	Q	С	K	О	N	K	Т	С	K
Z	Е	G	Т	Е	Н	W	Z	W	G	О	N	Z	Y	Z
В	I	Т	О	Q	В	Q	Е	В	Z	Q	Т	Y	О	Z
N	R	M	Т	M	R	K	A	Ι	G	X	Е	X	В	S
L	Ι	Q	Q	Ι	Н	С	F	L	R	Р	G	U	W	R
U	L	K	J	S	K	Ι	Z	J	Ι	V	Q	Т	О	О
G	Е	G	D	Е	W	K	M	Р	J	X	В	Ι	С	Z

WEDGE BOOT SLINGBACK CREEPER KITTEN PEEPTOE FLATS FLIP FLOPS COWBOY CLOGS










### HELP RUBY AND BEAR FOOT FIND DAD!


There are three exits to the below maze – can you help Ruby and Bear make their way to Dad? Make sure you don't run into evil Wendy Wedge or her dogs!





@LizPichon | @ScholasticUK | #ShoeWars

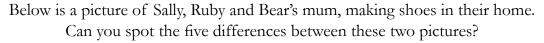
**₩**SCHOLASTIC



Pichon, creato



### SPOT THE DIFFERENCE!




















### SHOE WARS CHARACTER CARDS







Print, cut out and colour in these character cards.

If you want them to be stronger, glue the cut out cards to cardboard of the same size to create a thicker card.

You can also use these cards to play Shoe Wars Pairs! The aim of the game is to match the pairs together.

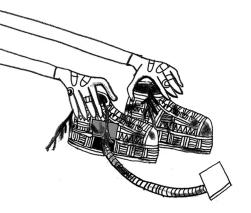
Shuffle the cards and place them face-down on a table


Turn over two cards. If they match, remove the cards from the table and put them in a 'win' pile. If they don't match, turn them back over and try to remember where they are.

Repeat until all the cards are matched up.

Play with friends or on your own!




















### SHOE WARS CHARACTER CARDS

Print, cut out and colour in these character cards.

If you want them to be stronger, glue the cut out cards to cardboard of the same size to create a thicker card.



















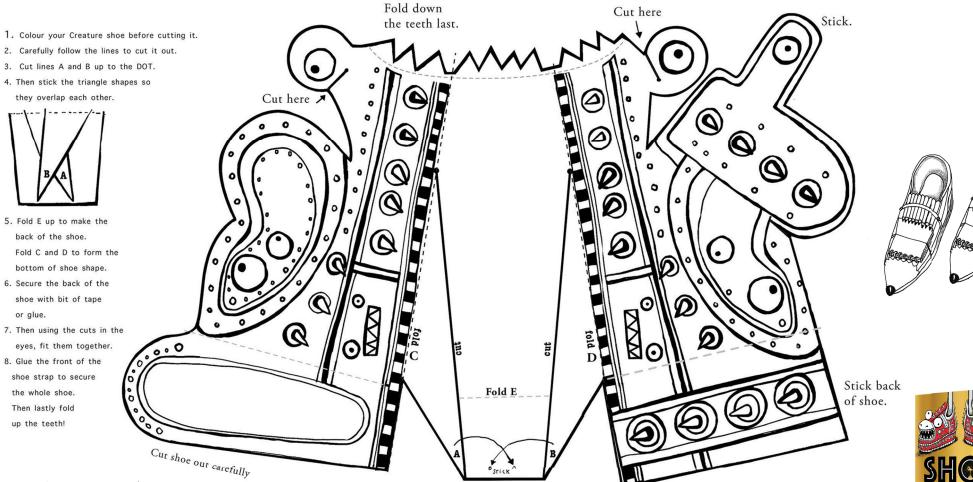






### MAKE A SHOE

You'll need: Scissors. Pens to colour in. Glue or sticky tape.

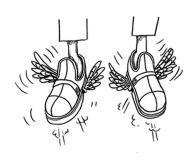














### HOW TO DRAW WENDY WEDGE

You'll need: Pencil. Pens to colour in.




step 1 Wendy Wedge's Face



step 2 Wendy Wedge's Hair









step 6 Wendy Wedge's Grim Expression, her Arms and her Belt



Liz Pichon

step 7 And finally, some shading to make her look even more menacing!





### **ANSWERS**

